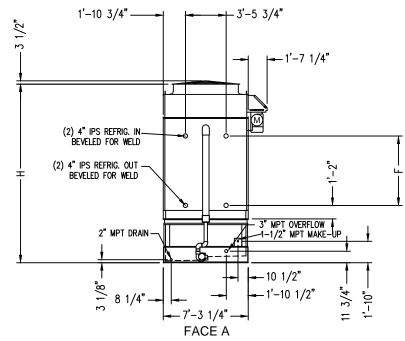
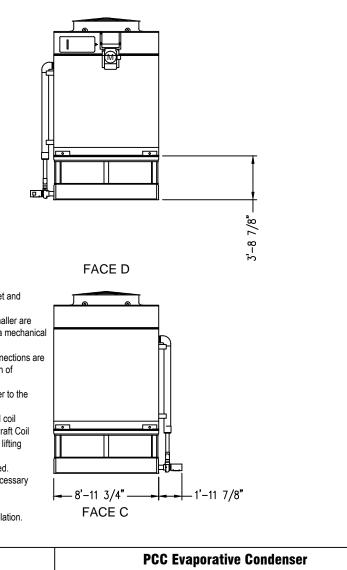
## 2015© Baltimore Aircoil Company. All Rights Reserved.





	Approx, Shipping	Approx, Operating	Heaviest Section		
Model Number	Weight	Weight	Weight	F	н
PCC-0113-0709N010	6890	10260	5540	4'-0 5/8"	13'-7 3/8"
PCC-0117-0709N7.5	7550	10970	6200	4'-0 5/8"	13'-7 3/8"
PCC-0142-0709N015	7550	10970	6200	4'-0 5/8"	13'-7 3/8"
PCC-0122-0709N7.5	7790	11220	6440	4'-0 5/8"	13'-7 3/8"
PCC-0154-0709N015	8710	12190	7370	4'-8 1/8"	14'-2 7/8"
PCC-0160-0709N020	8450	11910	7110	4'-8 1/8"	14'-2 7/8"
PCC-0166-0709N020	8770	12250	7430	4'-8 1/8"	14'-2 7/8"
PCC-0175-0709N020	9500	12990	8150	5'-11 1/8"	15'-5 7/8"
PCC-0130-0709N7.5	9140	12640	7790	5'-3 5/8"	14'-10 3/8"
PCC-0184-0709N020	11220	14820	9870	5'-11 1/8"	15'-5 7/8"

Notes

1) Drawings are not to scale. All dimensions are in feet and inches.

 Unless otherwise indicated, connections 3" and smaller are MPT. Connections 4" and larger are grooved to suit a mechanical coupling and beveled for welding.


 Dimensions showing location of coil and basin connections are approximate and should not be used for prefabrication of connecting piping.

4) For weight loadings and support requirements, refer to the suggested steel support drawing.

 Heaviest section is the combined weight of fan and coil sections, refer to the P-Series Counterflow Induced Draft Coil Products rigging and assembly manual for suggested lifting method.

6) The area above the discharge must be unobstructed.
7) Do not support piping from unit connections. All necessary piping supports to be supplied by others.
8) M = Motor location

9) External motor assembly ships loose for field installation.



ORDER NO:

DATE: