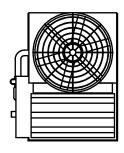
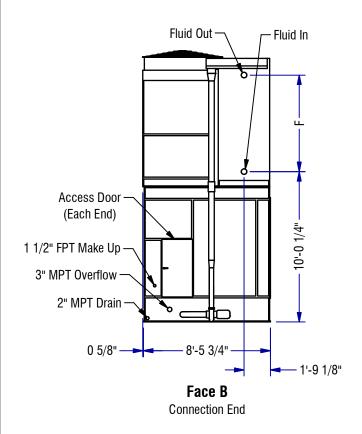
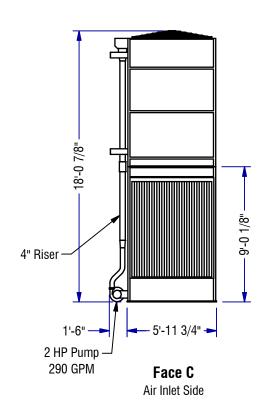
NOTES:

- 1. Do not use for construction. Refer to factory certified dimensions.
- 2. Nominal tons of cooling represents 3 USGPM of water cooled from $95^{\circ}F$ to $85^{\circ}F$ at a $78^{\circ}F$ entering wet bulb temperature.
- ${f 3.}$ All dimensions are in feet and inches. Weights are in pounds. Volumes are in gallons.
- 4. Operating weight is for the base unit configuration with the water level in the cold water basin at overflow and does not include accessories.
- 5. The actual size, quantity and location of the coil inlet and outlet connections will vary depending on the design flow rate and pressure drop requirements.
- 6. The coil inlet and outlet connections are NPS beveled for welding.
- 7. Models with Whisper Quiet fans may have heights up to 5 1/2" greater than shown.



Plan ViewDo Not Obstruct Area Above Fans





Tabulated Unit Data						
Model Number	Operating Wt	Shipping Wt	Heaviest Section Wt	Coil Connection	F	Coil Volume (GAL)
FXV-0806B-24D-x	9,913	6,755	4,509	4"	6'-5 1/4"	88
FXV-0806B-28D-x	10,314	7,034	4,788	4"	6'-5 1/4"	103
FXV-0806B-32D-x	10,716	7,314	5,068	4"	6'-5 1/4"	117
FXV-0806B-36D-x	11,117	7,594	5,348	4"	6'-5 1/4"	132

FXV Closed Circuit Cooling Tower Tabulated Unit Print

BALTIMORE AIRCOIL COMPANY

Drawing Number: FXV-0806B-2436-TUP